#### ScoreCard Rewards for Points Earned on Credit and/or Debit Cards

### **Website and User Profile Creation**

- Cardholders can redeem credit and debit card bonus points for great merchandise and travel. Credit card bonus points earned can be redeemed for cash. NOTE: VISA and Mastercard Platinum and Business credit cards earn bonus points. VISA Classic credit and Debit cards also earn bonus points, but cannot be redeemed for cash, unless the card is setup in householding with another qualifying credit card as the primary card in the household.
- 2. To create a profile, go to <a href="www.scorecardrewards.com">www.scorecardrewards.com</a> then select Create Profile. The cardholder will need to know the 16-Digit card # for the primary card and the first and last name of the cardholder along with the zip code of the address tied to the card. An email address is also required to receive notifications of point redemptions.



Contact Us iii Security Privacy Policy Maintenance Schedule

3. Once a profile has been setup, the user can login to the website to check the points balance, redeem points, view merchandise, coupons, and travel possibilities and use householding to add additional cards to the profile.

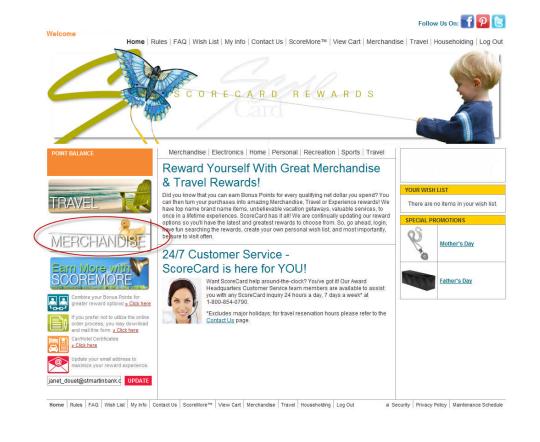
#### ScoreCard Rewards for Points Earned on Credit Cards

# **Cash Rewards Redemption Process**

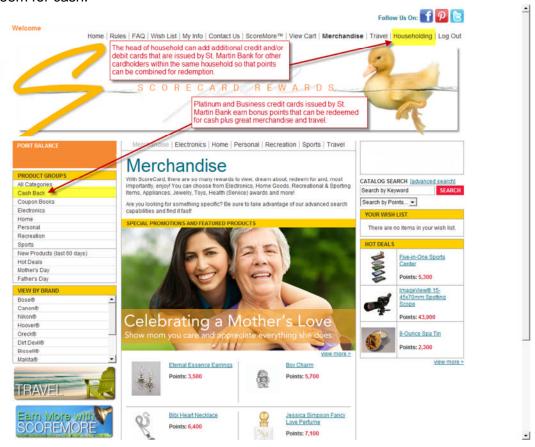
1. To redeem ScoreCard Rewards Bonus points for cash, the cardholder logs in to <a href="https://www.scorecardrewards.com">www.scorecardrewards.com</a> then selects Reward Yourself.



2. Cardholder then selects Merchandise.



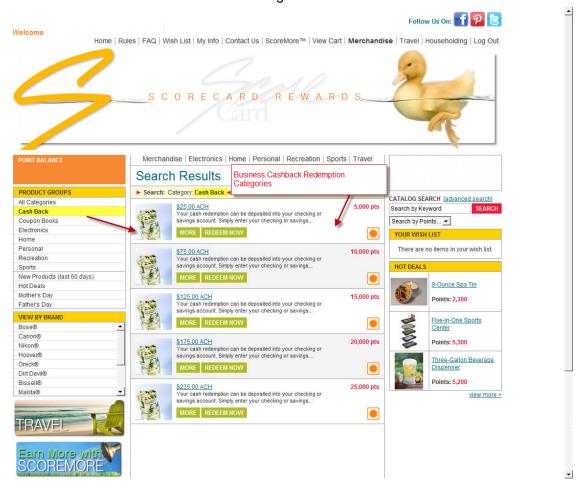
3. From Merchandise, cardholder selects CashBack then selects the amount of points to redeem for cash.



4. From Merchandise, cardholder selects Cash Back then selects the amount of points to redeem for cash. Shown below is the Consumer CashBack categories:



5. Shown below are the Business CashBack categories:



- 6. Cardholder will be prompted to key Checking or Savings, then the bank routing number and account number as shown on their personal or business checks. This will create a credit to be issued to the cardholder's Checking or Savings account within 72 hours or 3 business days.
- 7. This completes the cash redemption process.

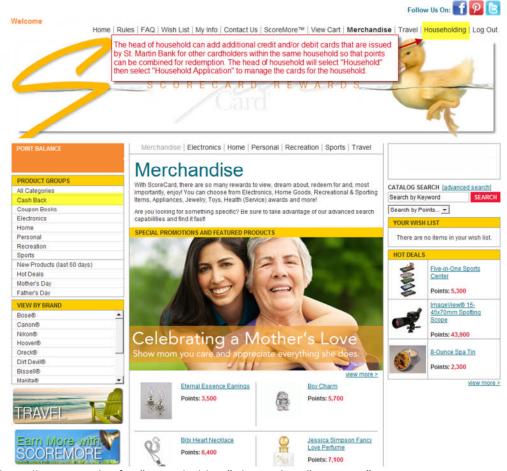
## ScoreCard Rewards for Points Earned on Credit Cards

## Householding

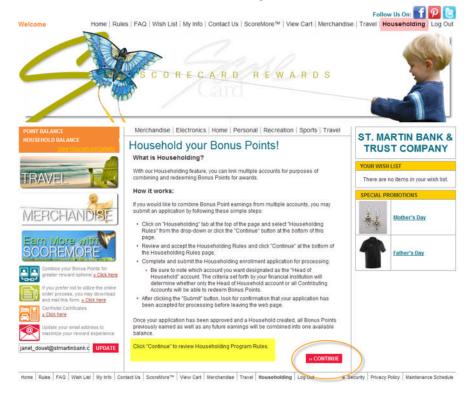
- 1. The cardholder can setup several cards to be held together in householding so that points can be combined and accumulated then redeemed.
- 2. Cardholder will create a profile using a primary card. (NOTE: If the primary card is a credit card that can redeem points for cash as described above, then all points accumulated for the cards under the household will be redeemable for cash back. If the primary card is a debit card or VISA classic credit card then all points accumulated for the cards under the household will be redeemable for merchandise or travel and not cash back.
- 3. Once the profile has been created, additional cards can be added to the profile. Cardholder will select "Reward Yourself!" from the Scorecard Rewards website.



4. Cardholder will then go to Householding then select Household Application to manage the cards for the household.



5. Cardholder will review rules for "Householding" then select "Continue".



-

6. Cardholder will then read the Householding terms and conditions then click on

By submitting an application for Householding you agree that you have read and will abide by the Rewards Program and Householding Rules. If the application is not submitted by the Primary Cardholder, each applicant represents and warrants that the application is made with the Primary Cardholders authorization and consent.

» CONTINUE

7. The Head of Household account first used to create the profile will be shown and the head of household can select "Add New" to add additional cards to the household.

# Householding Application Details

In order to process your Householding request, please completely fill-out the application below. The person requesting to Household accounts must be listed as either the Head of Household or a Contributing Account on the application.

- Select the Head of Household account. This is the primary and main account that
  you elect for your request. (For example, John and Jane Smith (husband and wife)
  would like to submit a Householding request. John selects himself as the Head of
  Household account and adds Jane as a Contributing Account.)
- Complete the Contributing Account section. Input the account number(s) and name (s) of the person(s) you would like to be included in your request. Click Submit Application.
- You will receive an instant online approval or declination. If applicable, an email
  response will also be automatically generated to the designated Head of
  Household and Contributing Accounts listed within the request.

Card Account Numb First Name / Busines			<u></u>
Last Name			
Email Address			*
Card Account#	First Name / Business Name	e Last Name	Email Address
			1 (
			» ADE

- 8. After adding each card the head of household will select "Submit Application". The head of household should receive a successful completion for this process shown on the screen as well as an email confirming the change.
- 9. This completes the process used to setup householding.

<sup>\*</sup>Contact ScoreCard Rewards Headquarters at (800) 854-0790 for login help.